

CARGOPOWER HEAVY DUTY MOTOR

Developed for cargo bikes with a total weight of up to 600 kg

The new HEINZMANN **CargoPower Heavy Duty** motor is based on the tried and tested CargoPower motor. Its electrical components for high torques at low wheel speeds are now integrated in a particularly robust housing with reinforced axles and bearings. The motor is designed for a wheel with rim and is therefore ideal for multi-track vehicles with high wheel loads.

The **CargoPower Heavy Duty** motor is the key component of a well-thought-out wheel concept. The highly developed motor fits perfectly with the other harmonised wheel components: Tyres, rims, and brakes for heavy-duty applications

A high-performance wheel system for maximum reliability.



CargoPower Heavy Duty Motor

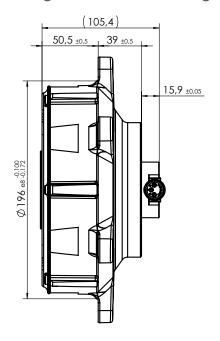
FEATURES

- High starting torque (up to 113 Nm)
- Brake energy recuperation possible
- High axle load
- Single-sided mounting: Designed for up to 200 kg wheel load*
- Double-sided mounting: Designed for up to 250 kg wheel load*
- ▶ Robust, maintenance-free, durable
- Integrated interfaces for rims and brakes

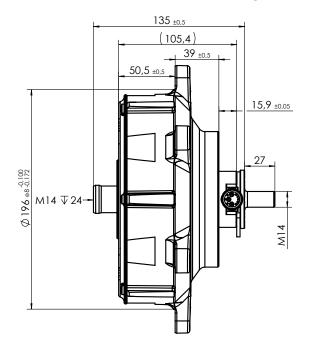


^{*} Validation not yet completed

Single-sided mounting



Double-sided mounting



TECHNICAL DATA (PROVISIONAL)

Max. torque	113 Nm	Axle load	200 kg (250 kg**)	
Max. speed	400 rpm	Weight	~5.8 kg	
Voltage	36 / 48 VDC	Degree of protection	IP65	
Performance class*	125, 250, 500, 600 W	Peak power	1350 W	

^{*)} country-specific **) Double-sided mounting

HEINZMANN & FAHRWERKER

Performance and quality


Fahrwerker System: robust, safe & reliable

Brake:

- For all e-bikes, cargo bikes, trikes, and heavy cargo bikes >350 kg
- Tested according to DIN 79010
- Long service life
- High heat resistance
- Simple and fast servicing
- SBP (Patented smart bleed port)
- Dual and Single System
- Mineral oil MO-LEV
- Optional mechanical parking
- ABS compatible (Blubrake)

Wheel:

- 16 x 2.15" (Motorbike ETRTO)
- Last Index 57b (260 kg)
- Die-cast Aluminium
- Designed according to Cargo load spectrum
- Force flow optimised design
- Weight <3999 g (Wheel without motor)
- Further versions in 20" and 26" (31,4 mm wide / bicycle ETRTO)
- Wheels also available without motor integration



www.fahrwerker.com/produkte

